

MULTISCREENTM STABLE CELL LINE HUMAN RECOMBINANT SST3 RECEPTOR

PRODUCT INFORMATION

Catalog Number: C1347-1 Lot Number: C1347-1-030609 Quantity: 1 vial (2 x 10⁶) frozen cells

Freeze Medium: Sigma Freezing

Medium (C-6164) **Host cell**: CHO-K1

Transfection: Expression vector containing full-length human SSTR3 cDNA (GenBank accession number AY322541) with FLAG tag sequence at N-terminus

Recommended Storage: Liquid

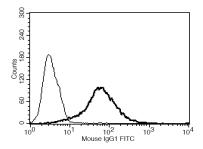
nitrogen upon receiving

 $\begin{array}{ll} \textbf{Propagation Medium:} & \text{DMEM/F12}, \\ 10\% & \text{FBS, } 10~\mu\text{g/ mL puromycin} \end{array}$

Stability: Stable after minimum of two

months continuous growth

Figure 3



Data sheet

Background: Somatostatin receptors (SSTRs) are activated by somatostatin secreted from nerve and endocrine cells. SSTRs are expressed in a tissue-specific manner and involved in the regulation of secretion of insulin, glucagon and growth hormone as well as cell growth induced by neuronal excitation in both the central and peripheral nervous systems. SSTR3 mRNA is detected in the brain and pancreatic islets. Aberrant expression of somatostatin receptors is known in a large number of human tumors.

Application: Functional assays

Figure 1

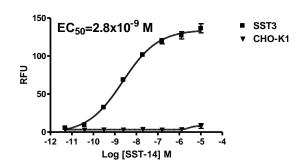


Figure 2

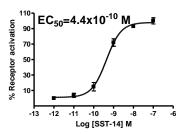


Figure 1. Dose-dependent stimulation of calcium flux upon treatment with ligand, measured with Multiscreen™ Calcium 1.0 No Wash Assay Kit (Multispan MSCA01). **Figure 2.** Dose-dependent inhibition of forskolin-stimulated intracellular cAMP accumulation upon treatment with ligand, with Multiscreen™ TR-FRET cAMP 1.0 No Wash Assay Kit (Multispan MSCM01). **Figure 3.** Receptor expression on cell surface measured by flow cytometry (FACS) using an anti-FLAG antibody. Thin line: parental cells; thick line: receptor-expressing cells.

References:

Ardjomand *et al.*(2003) Expression of somatostatin receptors in uveal melanomas. *Invest Ophthal Vis Sci* 44:980-987.

Brinkmeier and Camper (2003) Localization of somatostatin receptor genes on mouse chromosomes 2, 11, 12, 15, and 17: correlation with growth QTLs. *Genomics* 43:9-14.

FOR RESEARCH USE ONLY.

Multispan Inc. All rights reserved. No part of this document may be reproduced in any form without prior permission in writing.