

# MULTISCREEN<sup>TM</sup> STABLE CELL LINE HUMAN RECOMBINANT CXCR5 RECEPTOR

## **PRODUCT INFORMATION**

Catalog Number: C1005a

Lot Number: C1005a-120616

**Quantity:** 1 vial  $(2 \times 10^6)$  frozen cells

Freeze Medium: Sigma Freezing Medium (C-6164)

Host cell: HEK293T

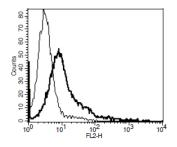
Transfection: Expression vector containing full-length human CXCR5 cDNA (GenBank Accession Number NM\_001716.2) with FLAG tag sequence at N-terminus

Recommended Storage: Liquid nitrogen upon receiving

**Propagation Medium:** DMEM, 10% FBS, 1 μg/mL puromycin

**Stability:** Stable for a minimum of 2 months in continuous culture

### Figure 3

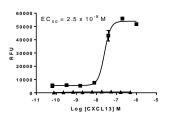


## Data sheet

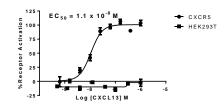
**Background:** CXCR5 (CXC-chemokine receptor 5, or Burkitt lymphoma receptor 1) is a receptor for CXCL13 and expresses in mature B-cells, a subpopulation of T-cells and Burkitt lymphoma cells. CXCR5 exerts possibly a regulatory function in Burkitt lymphoma lymphomagenesis and/or B-cell differentiation. It is a potential candidate for cell-cell interaction and activation of mature B-lymphocytes in lymphatic tissues.

Application: Functional assays

#### Figure 1







**Figure 1:** Dose-dependent calcium flux upon treatment with ligand, monitored with FLIPR and measured with Multiscreen<sup>TM</sup> Calcium 1.0 No Wash Assay Kit (MSCA01). No Gαqi5 transfection. **Figure 2.** Dose-dependent inhibition of forskolin-stimulated intracellular cAMP level upon treatment with ligand, measured with Multiscreen<sup>TM</sup> cAMP 1.0 No Wash Assay Kit (MSCM01). **Figure 3.** Receptor expression on cell surface measured by flow cytometry (FACS) using an anti-FLAG antibody. Thin line: parental cells; thick line: receptor-expressing cells.

#### **References:**

Dobner *et al.* (1992) Differentiation-specific expression of a novel G protein coupled receptor from Burkitt's lymphoma. *Eur J Immunol* 22:2795-2799.

Campbell et al. (2003) Chemokines in the systemic organization of immunity. Immunol Rev 195:58-71.

#### FOR RESEARCH USE ONLY.

All rights reserved. No part of this document may be reproduced in any form without prior permission in writing.